




BizNGO Annual Meeting December 8, 2014

Sally Edwards Lowell Center for Sustainable Production, UMASS Lowell





Desired Outcomes

- Understand the Chemical Footprint Project and its business value
- Increase engagement and participation in the Chemical Footprint Project





Mission:

to transform global chemical use by measuring and disclosing data on business progress to safer chemicals








the chemical footprint project









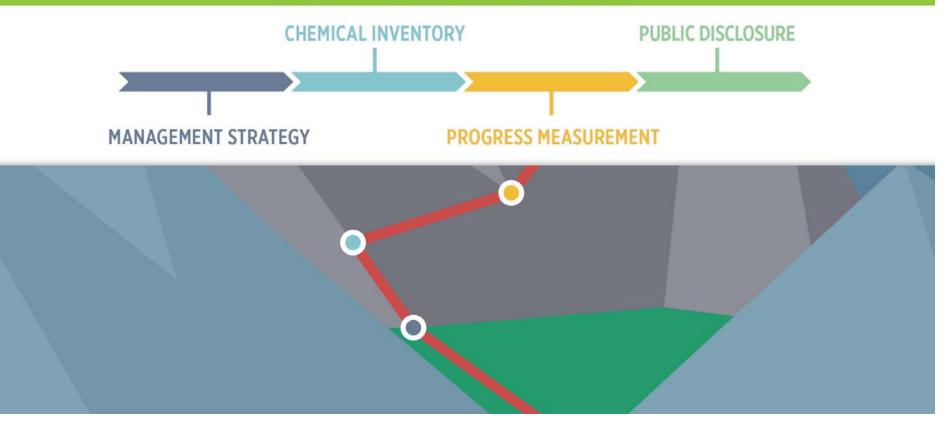
the chemical footprint project Value Proposition

Public	 Reduced high hazard chemicals in commerce, improves health outcomes 	
Retailers	 Credible 3rd party approach for driving chemicals management into the value chain 	
Investors	 Provides key missing element for evaluating corporate sustainability efforts 	
Brands	 Assess chemicals management and benchmark progress; opportunity for public recognition of leadership 	
Purchasers	Identify chemical management leaders in product categories	





CFP Assessment Framework





Chemical Footprint *is the total mass* of chemicals of high concern in products sold by a company and used in its manufacturing operations

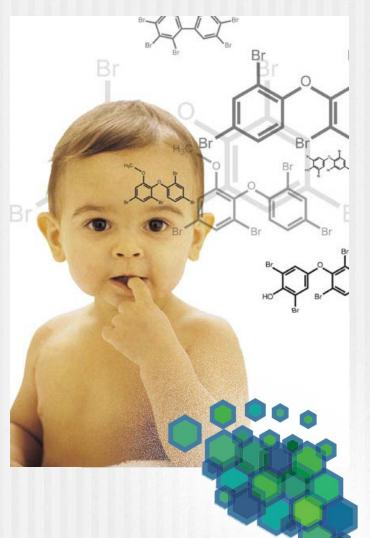
Chemicals of High Concern (CoHCs)

carcinogen, mutagen, or reproductive toxicant (CMR)

the chemical footprint project

- persistent, bioaccumulative and toxic substance (PBT)
- any other chemical for which there is scientific evidence of probable serious effects to human health or the environment that give rise to an equivalent level of concern
- a chemical whose breakdown products result in a CoHC that meets any of the above criteria

California Candidate Chemical List

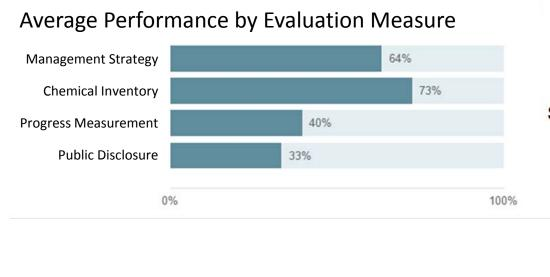




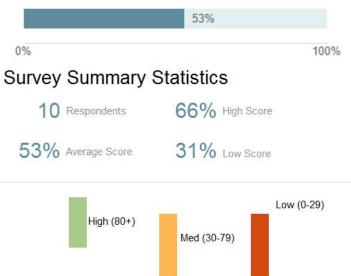
cfp the chemical footprint project	PERFORMANCE	
LOGIN Chemical Footprint Project Que Please enter your credentials be	tionnaire Login low and click on "Log in" to acces the survet. If you have any questions, please Contact Us Username (email)	
cfp the chemi	cal PRIVACY POLICY TERMS OF USE ©2010-2014 Versaic, All Rights Reserved ©2010-2014 Versaic, All Rights Reserved	
		12

Chemical Footprint Project Dashboard

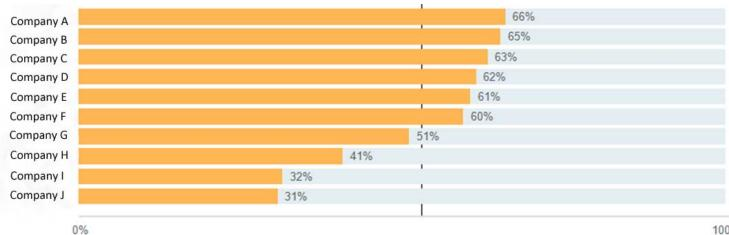




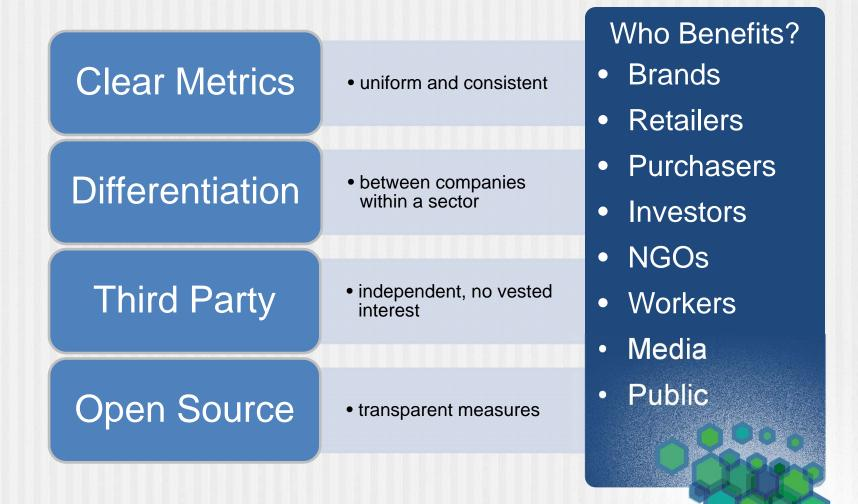
Overall Average Performance



Overall Performance by Company



the chemical footprint project The Chemical Footprint Project





December 8 & 9: Soft launch at BizNGO meeting in SF

March 1 – May 31: Online questionnaire open for companies to upload data

September 2015: Release 1st annual CFP report





Early adopters are essential to market transformation

How can we grow participation in the CFP?





Questions for Panel

- Describe your company and your role with regard to sustainability/chemicals management (2 min)
- What is the value proposition of the CFP to your organization?
- How you plan to use the CFP results?





Group Activity

Please turn to the person next to you and introduce yourself. For 2 minutes each, discuss the following question:

Imagine we have a fully developed corporate chemical footprint metric much like we now have a corporate carbon footprint metric.

What value do you see such a metric having for your organization or your work?





Chemical Footprint Project Founders

- Clean Production Action
- Lowell Center for Sustainable Production, University of Massachusetts, Lowell
- Pure Strategies











Integration into business strategy Support of public policies and voluntary initiatives Accountability and rewarding employees

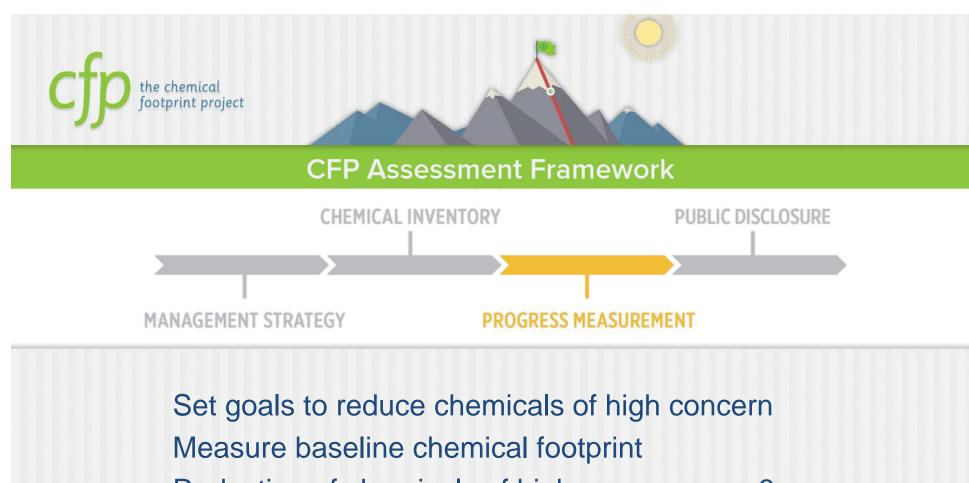






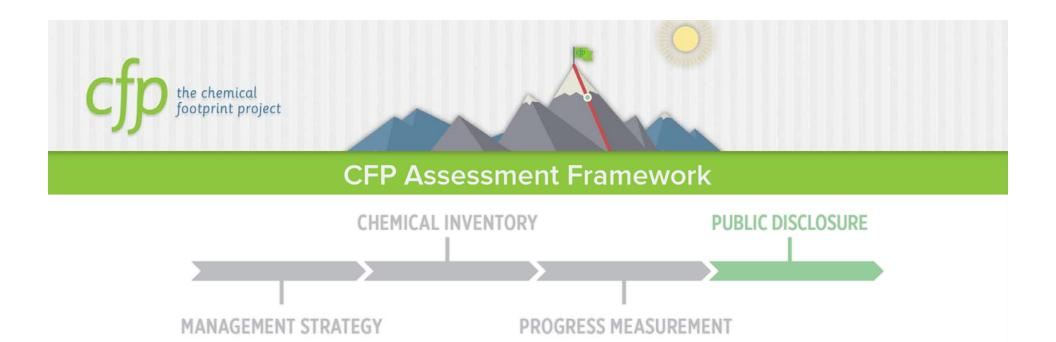
Supplier reporting - chemicals of high concern Actions to know chemicals in products Supplier reporting - all chemicals Managing chemicals data Ensuring conformance with reporting





Measure baseline chemical footprint Reduction of chemicals of high concern over 3 years Assess hazards of alternatives Encourage use of safer alternatives





Publicly disclose RSL Publicly disclose chemicals of high concern/all chemicals in products Disclose participation in CFP Disclose data provided to CFP Third party verification of data

